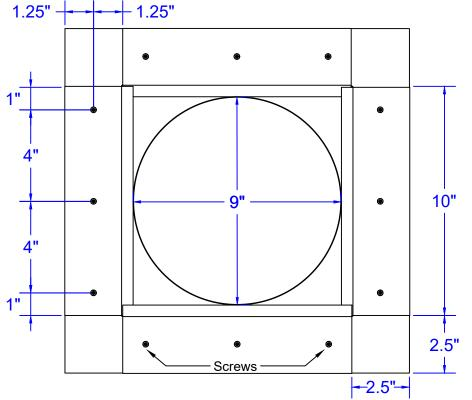
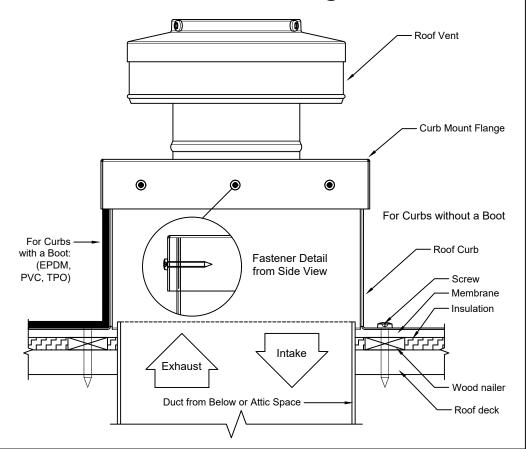

Screw Pattern (Symmetrical for all sides)



Roof Curb Flashing Detail



- Aluminum Alloy 3003-H14
- Thickness = 0.025" ± 0.005



Roof Curb Installation Instructions

- Cut a round hole 9" in diameter in the roof deck.
- Total number of screws needed for flange = 12
- Recommended installation screw: Flat, Bugle or Wafer Head #10 x 1 1/2" Sheet Metal Screw, Type A Point
- Flash roof curb onto deck according to specifications of the membrane manufacturer.
- Screws not included.

Roof Curb Model: RC-7-H12

Inside Opening: 9", Outside Length & Width: 10", Height: 12"



Active Ventilation Products, Inc.

Website: roofvents.com Email: sales@roofvents.com

11/9/2023