For EPDM, PVC or TPO Membrane Flat Roofs

Step 1:

For Roof Curb Installation see roofvents.com



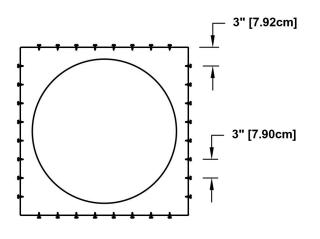
Slide the Curb Mount Flange onto the roof curb. Attach Curb Mount Flange to roof curb.




Step 3:


Required Screw: #8 x1/2" hex washer head #2 point self drilling screw.

Total number of screws required = **32** (tolerance :1/2") see roofvents.com for a more detailed installation pattern.





Roof Vent with Curb Mount Flange accessory installed onto roof curb.



5778-6



Active Ventilation Products, Inc.

 311 First Street, Newburgh, NY 12550-4857

 800-ROOF VENT (766-3836)
 Ph: 845-565-7770
 Fax: 845-562-8963

 Website: roofvents.com
 Email: sales@roofvents.com