
Installation Instructions for AV-30-C12-CMF

For EPDM, PVC or TPO Membrane Flat Roofs

Step 1:For Roof Curb Installation see roofvents.com



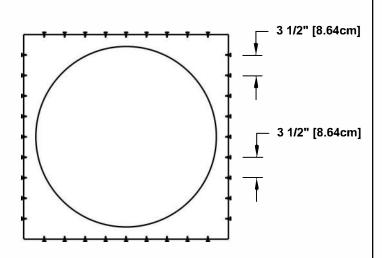
Step 2:Slide the Curb Mount Flange onto the roof curb.
Attach Curb Mount Flange to roof curb.




Step 3:

Required Screw: #8 x1/2" hex washer head #2 point self drilling screw.

Total number of screws required = **36** (tolerance :1/2") see roofvents.com for a more detailed installation pattern.



Roof Vent with Curb Mount Flange accessory installed onto roof curb.





Active Ventilation Products, Inc.

311 First Street, Newburgh, NY 12550-4857

800-ROOF VENT (766-3836) Ph: 845-565-7770 Fax: 845-562-8963